# DH and DL Air-Operated Diaphragm Pump

#### Application

The DH pump is designed for the requirements of the food, beverage, pharmaceutical and cosmetic industries.

The pump is ideally suited for abrasive, viscous and shear sensitive media.

#### Working principle

DH is an air-operated double-acting positive displacement pump with two pump chambers. The compressed air is supplied through a specially designed control valve, alternately to the back of each diaphragm. This displaces the product from the pump chambers - also alternately.

The pump is completely self-priming.

#### Standard design

DH is available in 2 versions, DH (standard) and DL (USDA approved).

The pump consists of housing, piston, centre block, diaphragms, valve balls, frame and clamps.

DH is corrosion-resistant and has a maintenancefree air-control system.

The pump is equipped with air filter and muffler.

#### Materials

Product wetted

steel parts:	Stainless steel, AISI 304 or acidresistant steel, AISI 316.
Frame, clamps: Centre block:	Stainless steel, AISI 304. Chromium plated cast bronze.
Diaphragm,	
type DL:	NRS, NBR (Bunan), EPDM, EPDM Grey, Fluorinated rubber (FPM) or PTFE.
Diaphragm, type DH: Surface finish:	EPDM Grey or PTFE. Bright.

### Technical data

Temperature range:	-40°C to +140°C
	Note! Actual limitation will be
	dependant on diaphragm
	material.
Max. air pressure :	700 kPa (7 bar).

Particle sizes and suction lifts:

Pump size	15	25	40	50	80
Particle size (mm)	3.5	10	16	18	25
Suction lift, dry					
(m w. col.)	3.5	4	4	4	4
Suction lift, wetted					
(m w. col.)	9	8	8	8	8




Fig. 1. DH, Air-Operated Diaphragm Pump.

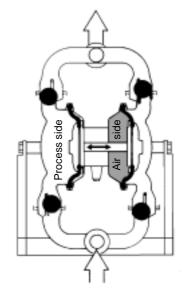


Fig. 2. Principle.

**NOTE!** For pumps equipped with valve seats of PTFE, a decrease in suction lift must be expected.



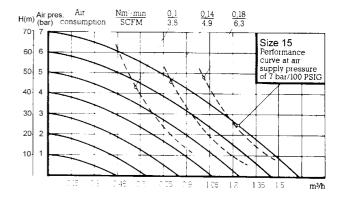
#### **Performance characteristics**

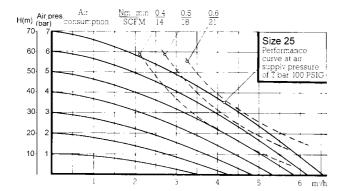
# Example: To help you in selecting the correct pump size.

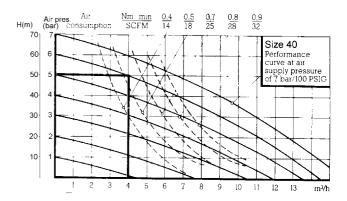
Required pump rate is  $4m^3$  per hour, required total discharge head 50 meters. The correct selection is size 40, the required air pressure 6.0 bar and the air consumption is 0.52 Nm<sup>3</sup>/min.

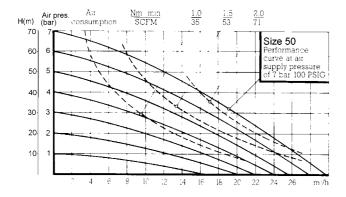
#### NOTE!

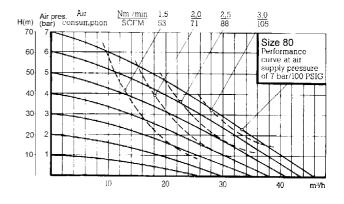
The indicated pumping rates are based on water.








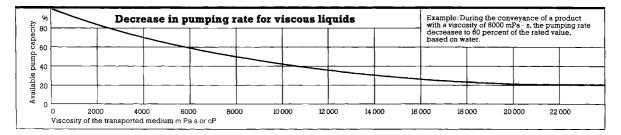




#### Volumetric flow

#### Decrease in pumping rate





# Correct selection for pumping up to 45m<sup>3</sup>/h and 70 m.

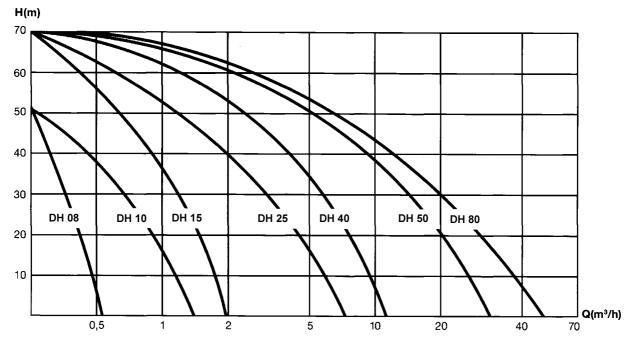


Fig. 3. Pump selection.

#### Dimensions, type DH (mm)

Size	15	25	40	50
A	285	389	465	627
В	407	520	678	839
С	34	82	82	107
D	228	330	378	471
E	312	413	575	714
F	32	50	55	57
G	180	335	335	335
Air con-				
nection	1/4"	3/8"	3/8"	3/4"
Weight				
(kg)	10	22	33	56
DL				

#### Dimensions, type DL (mm)

Size	15	25	40	50	80
Α	255	344	420	582	750
В	406	507	678	832	1086
С	34	81	81	103	103
D	229	305	376	469	620
E	310	415	575	714	876
F	32	50	55	57	100
G	180	290	335	335	465
Air con-					
nection	1/4"	3/8"	3/8"	3/4"	3/4"
Weight					
(kg)	9	20	30	52	80
DH					

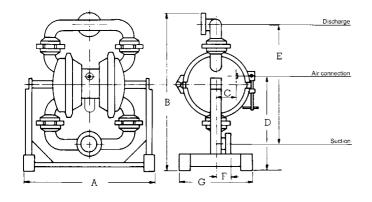


Fig. 4. Dimensions.

#### Options Equipment

- A) Pulsation damper.
- B) Solenoid valve.
- C) Diaphragm Monitornng system.
- D) Caster fitted frame.

#### Ordering

Please state the following when ordering:

- Pump size.
- Version.
- Type of connection (type DL: Standard DIN 11851; type DH: Standard Tri-Clamp).
- Rubber grade.

**NOTE!** For further information, please see instruction IM 70781.

# Alfa Laval Flow

Corporate Headquarters Somerset House Redhill, England RH1 1LU Telephone: +44 1737 85 40 00 Fax: +44 1737 85 40 39 E-mail: flow.hq@alfalaval.com www.flow.alfalaval.com The information contained herein is correct at the time of issue but may be subject to change without prior notice.

